
### Vishay Tedea-Huntleigh



## **Single Point Aluminum Load Cell**



#### **FEATURES**

- Capacity range: 3 200kg
- Only 22 mm high
- Aluminum construction
- Single point 350 x 350mm platform
- IP66 protection
- OIML R60 and NTEP approved

### **OPTIONAL FEATURES**

- EEx ia IIC T4 ATEX hazardous area approval
- FM approval
- Symmetric configuration available

#### **DESCRIPTION**

Model 1022 is a low profile single point load cell designed for direct mounting in low cost weighing platforms.

Its small physical size, combined with high accuracy and aluminum construction, makes this low cost load cell ideally suited for retail, bench and counting scales.

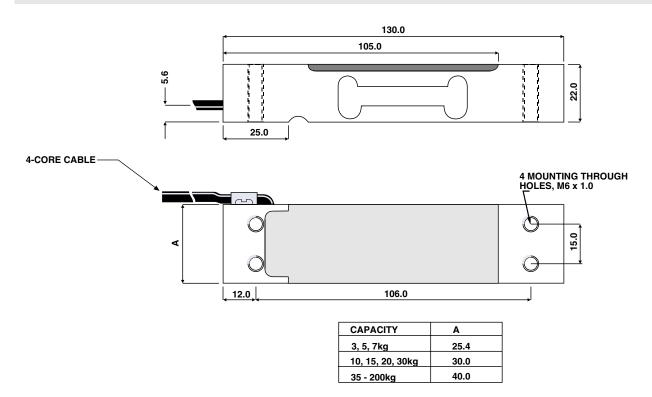
Using 1022 load cells simplifies scale construction, which results in significant parts and labor savings.

Available in a range of capacities, from 3 to 200kg and approved to OIML R60 (4000d) or NTEP (5000d, single). Environmental protection to IP66 is provided as standard. For hazardous environments, ATEX EEx ia IIC T4 approved versions are available.

#### **APPLICATIONS**

- Bench scales
- · Counting scales
- · Grocery scales

### **OUTLINE DIMENSIONS** in millimeters



Document Number: 12007 Revision: 30-Nov-07



### Single Point Aluminum Load Cell

## Vishay Tedea-Huntleigh

### **SPECIFICATIONS**

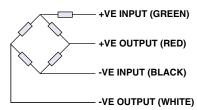
PARAMETER	VALUE				UNIT
Rated capacity-R.C. (E <sub>max</sub> )	3, 5, 7, 10, 15, 20, 30, 35, 50, 100, 150, 200***				kg
NTEP/OIML Accuracy class	NTEP	Non-Approved	C3*	C4	
Maximum no. of intervals (n)	5000 single**	1000	3000	4000	
$Y = E_{max}/V_{min}$ .	15000	3333	10000	10000	Maximum available
Rated output-R.O.	2.0			mV/V	
Rated output tolerance	0.2			±mV/V	
Zero balance	0.2			+mV/V	
Zero Return, 30 min.	0.0330	0.0300	0.0170	0.0125	±% of applied load
Total Error (per OIML R60)	0.0200	0.0500	0.0200	0.0150	±% of rated output
Temperature effect on zero	0.0023	0.0100	0.0023	0.0014	±% of rated output/°C
Temperature effect on output	0.0010	0.0030	0.0010	0.00075	±% of applied load/°C
Eccentric loading error	0.0057	0.0085	0.0057	0.0042	±% of rated load/cm
Temperature range, compensated	-10 to +40				°C
Temperature range, safe	-20 to +70				°C
Maximum safe central overload	150				% of R.C.
Ultimate central overload	300				% of R.C.
Excitation, recommended	10				Vdc or Vac rms
Excitation, maximum	15				Vdc or Vac rms
Input impedance	415±15				Ohms
Output impedance	350±3				Ohms
Insulation resistance	>2000				Mega-Ohms
Cable length	0.5				m
Cable type	4 wire, PVC, single floating screen				Standard
Construction	Aluminum				
Environmental protection	IP66				
Platform size (max)	350 x 350				mm
Recommended torque	Up to 30kg: 7.0 35kg & up: 10.0				N*m

\* 50% utilization

vt.nl@vishaymg.com

- \*\* Also available at 50% utilization
- \*\*\* 150-200kg are not approved by NTEP, 200kg is not approved by OIML

# WIRING SCHEMATIC DIAGRAM (UNBALANCED BRIDGE CONFIGURATION)



### **VISHAY TRANSDUCERS (VT) SALES OFFICES**

VT Americas	VMG UK	VMG Germany	
City of Industry, CA	Basingstoke	Heilbronn	
PH: +1-626-858-8899	PH: +44-125-646-2131	PH: +49-7131-3901-260	
FAX: +1-626-332-3418	FAX: +44-125-647-1441	FAX: +49-7131-3901-2666	
vt.us@vishaymg.com	vt.uk@vishaymg.com	vt.de@vishaymg.com	
VT Netherlands	VMG Israel	VT China	
Breda	Netanya	Tianjin	
PH: +31-76-548-0700	PH: +972-9-863-8888	PH: +86-22-2835-3503	
FAX: +31-76-541-2854	FAX: +972-9-863-8800	FAX: +86-22-2835-7261	

vt.il@vishaymg.com

 vt.de@vishaymg.com
 vt.fr@vishaymg.com

 VT China
 VT Taiwan\*

 Tianjin
 Taipei

 PH: +86-22-2835-3503
 PH: +886-2-2696-0168

 FAX: +86-22-2835-7261
 FAX: +886-2-2696-4965

 vt.prc@vishaymg.com
 \*Asia except China

VMG France Chartres PH: +33-2-37-33-31-20 FAX: +33-2-37-33-31-29

Document Number: 12007
Revision: 30-Nov-07

www.vishaymg.com
133

### **Legal Disclaimer Notice**



Vishay

### **Notice**

Specifications of the products displayed herein are subject to change without notice. Vishay Intertechnology, Inc., or anyone on its behalf, assumes no responsibility or liability for any errors or inaccuracies.

Information contained herein is intended to provide a product description only. No license, express or implied, by estoppel or otherwise, to any intellectual property rights is granted by this document. Except as provided in Vishay's terms and conditions of sale for such products, Vishay assumes no liability whatsoever, and disclaims any express or implied warranty, relating to sale and/or use of Vishay products including liability or warranties relating to fitness for a particular purpose, merchantability, or infringement of any patent, copyright, or other intellectual property right.

The products shown herein are not designed for use in medical, life-saving, or life-sustaining applications. Customers using or selling these products for use in such applications do so at their own risk and agree to fully indemnify Vishay for any damages resulting from such improper use or sale.

www.vishay.com Revision: 08-Apr-05